

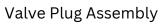
Valve Plug Wiring: Detailed Supplement to Main Product Instructions

Flow Saver Solenoid Connector Plug Wiring Instructions





Lever open plug face with Small Screwdriver

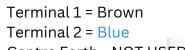









Thread the supplied 2 core cable through the valve plug casing





Push the connector onto the valve and make the connections: Terminal 1 = Brown Terminal 2 = Blue



